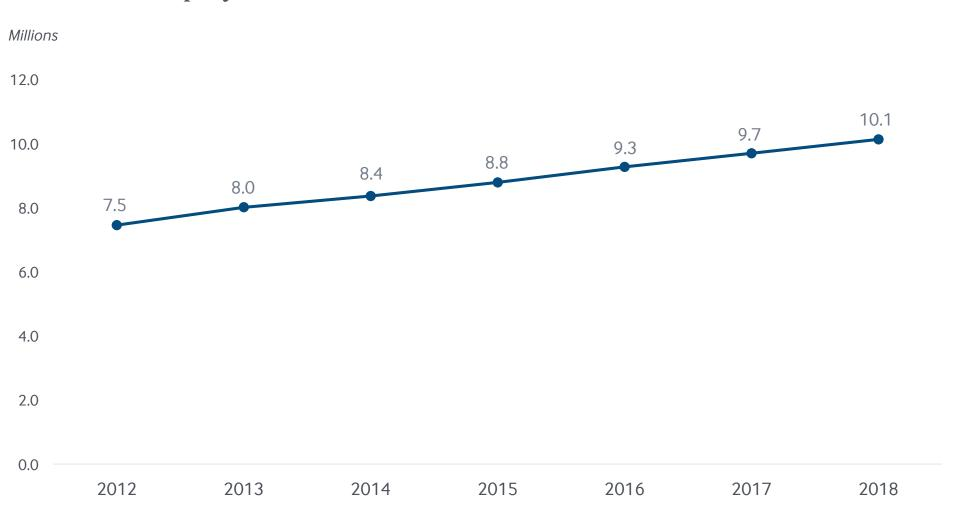
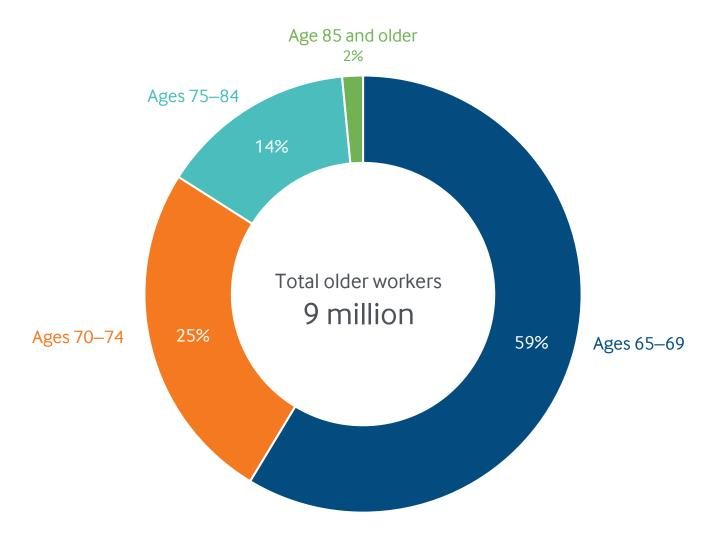
Number of Employed Medicare Beneficiaries, 2012–2018



Data: Authors' analysis of data from the U.S. Census Bureau's American Community Survey Public Use Microdata Sample (ACS-PUMS), 2012–2018.



Distribution of Older Workers, by Age, 2018

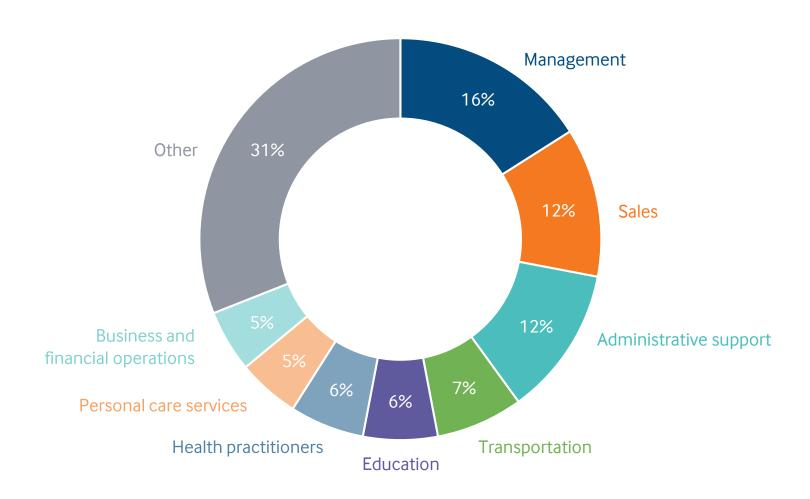


Notes: "Older workers" are respondents who indicate they are currently employed and are age 65 and older.

Data: Authors' analysis of data from the U.S. Census Bureau's American Community Survey Public Use Microdata Sample (ACS-PUMS), 2018.



Distribution of Occupations of Older Workers, 2019

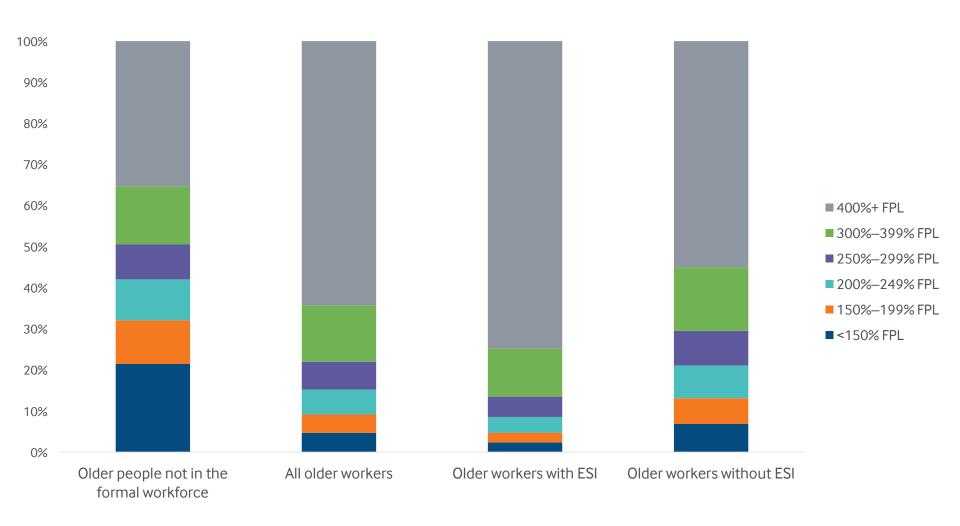


Note: "Older workers" are respondents who indicate they are currently employed and are age 65 and older.

Data: Authors' analysis of data from the U.S. Bureau of Labor Statistics, "Labor Force Statistics from the Current Population Survey: 18b. Employed Persons by Detailed Occupation and Age," last updated Jan. 22, 2020.



Distribution of Income Among Older Adults, 2018



Notes: FPL = federal poverty level. ESI = employer-sponsored insurance.

Data: Authors' analysis of data from the U.S. Census Bureau's American Community Survey Public Use Microdata Sample (ACS-PUMS), 2018.

